

 Go to <u>Yes2Chess</u>, click the tab "ANMÄLAN" (register for the tournament) and read the <u>text!</u> Enter your email address and click "FORTSÄTT" (continue) to log in or to create an account in the next step.

💄 Logga in

Börja med att ange den mejladress eller medlems-ID som är kopplat till ditt konto. Har du inget konto sedan tidigare? Skriv in din mejladress och klicka på Fortsätt så kommer du få möjligheten att skapa ett nytt konto.

Email eller medlems-ID test@gmail.com	
← TILLBAKA	FORTSÄTT

• Enter password or click "GLÖMT LÖSENORD" (forgot password) to create an account.

💄 Logga in		
Fortsätt med att fylla i lösenord.		
test@gmail.com		
		Ø
← TILLBAKA	GLÖMT LÖSENORD	LOGGA IN
	$\hat{\mathbf{U}}$	



 Click "ANMÄL KLUBB" (register club for tournament). Register before October 15. To be able to participate in the tournament, all club documents need to be submitted to the Swedish Chess Federation by November 15, 2024 at the latest. Note that one club = one team. We recommend about 7 members per team.

Α	Du har för närvarande inga klubl	par i någon turnering
~~~		
		ANMÄL KLUBE

• Click "NY KLUBB" (new club).

Mina klubbar	
Välj en klubb nedan för att anmäla dig till turneringen	
Camillas klubb	
	NY KLUBB
	IT REODD



• Enter school name and preliminary club name. Click "FORTSÄTT" (continue).

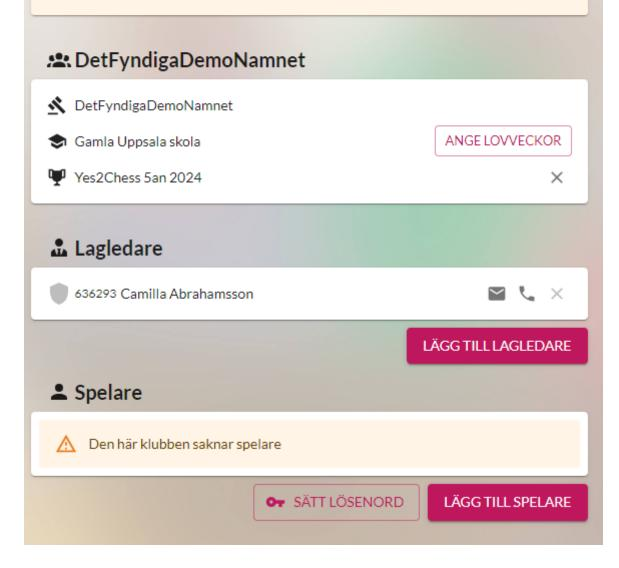
– Skola –	
Gamla Uppsala skola	*
– Preliminärt klubbnamn	
DetFyndigaDemoNamnet	(j)

• Choose tournament (turnering) and click "ANMÄL" (register).

Anmäl DetFyndigaDemoNar	mnet	
ki Välj vilken turnering som DetFyndig	aDemoNamnet sk	a delta i
II: Turnering *		•
	STÄNG	ANMÄL



- You are now registered for the tournament and are about to create your school chess club. You will arrive at your overview page where you can manage team related tasks. To be able to participate in the tournament, all club documents need to be submitted to the Swedish Chess Federation by November 15, 2024 at the latest.
- Anmälan av den här klubben är inte klar än. Nedan ser du vad klubben har skickat in för detta verksamhetsår (de gröna bockarna) samt vad ni har kvar att skicka in (punkterna). Klicka på punkterna nedan för att åtgärda det som saknas:





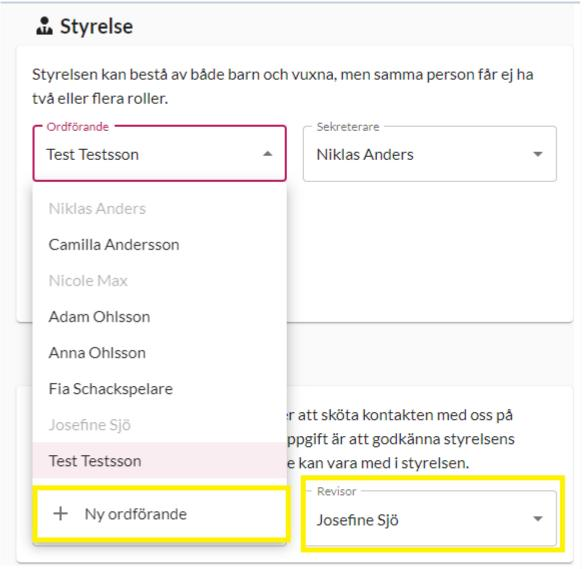
• Click your chosen club name with the "club" to start filling out the board. This task MUST be performed first. Now you need to choose your definite club name!

🙁 DetFyndigaDemoNamnet	
🗴 DetFyndigaDemoNamnet	
🕏 Gamla Uppsala skola	ANGE LOVVECKOR
Yes2Chess 5an 2024	×

 Fill out who will be on the board (styrelse) + revisor (auditor)! (Ordförande = chairperson, Sekreterare = secretary, Ledamot = board member).



• Since the auditor is reviewing the board's work, the auditor cannot have a private relationship with anyone on the board.



 Enter the members' details and let them verify their memberships digitally (signera = sign). Enter every member individually or import a member list. <u>Guide for registration of members</u>



## 👪 Medlemmar

För att medlemmarna ska bli registrerade i klubben så behöver vi få in medlemsansökningar från samtliga medlemmar. Klicka på "Signera medlemsansökan" bredvid varje medlem, och skicka runt datorn så att varje elev får signera sin ansökan.

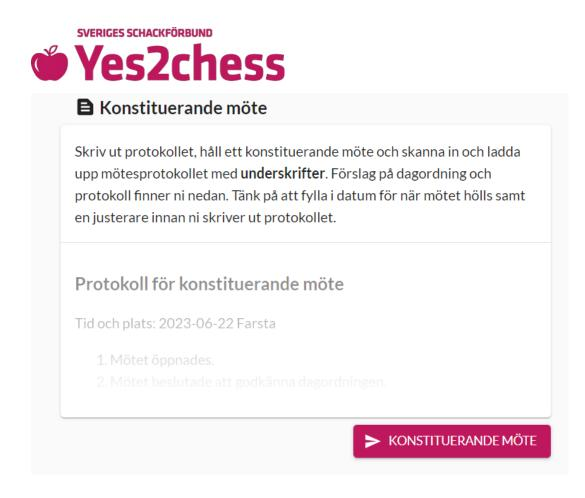
Medlemmarna måste skrivas in med deras folkbokföringsadresser, ej skolans.

Camilla Andersson	 SIGNERA
+ NY MEDLEM	 1 IMPORTERA MEDLEMMAR

• Have the members verify their memberships with the cursor (writing their name or initials).

Endast Camilla A	ndersson eller vårdnadshavare till Camilla Andersson får intyga medlemskapet.
Medlemmen sig	erar med sitt namn eller sina initialer.
SKRIV SIGNATUR	BLANKETT
Camilla Andersson	 Annas Testklubb 1 - 2023-06-22
	Skriv ditt namn här
	Skriv ditt namn här
	Skriv ditt namn här

• Have a democratic constitutive meeting, sign the meeting minutes (konstituerande möte) digitally via email and submit!



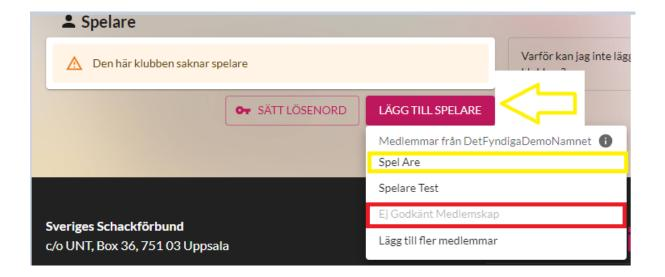
• If the students do not have email addresses, you can print your meeting minutes by clicking the arrow next to "SIGNERA" (sign) and then "skriv ut" (print).



• Then, sign by hand, take a picture/scan the meeting minutes and choose "ladda upp" (upload).

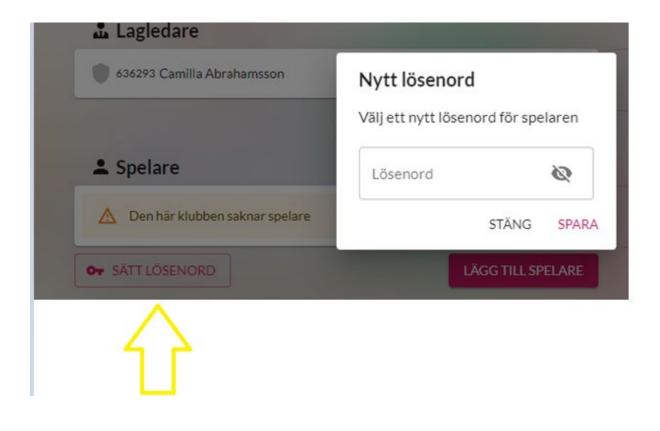


- Statutes (stadgar) will be automatically uploaded when you upload your meeting minutes.
- On your overview page, before playing starts, you need to add players with the pink button "LÄGG TILL SPELARE" (add players) and the drop down list. The players need to have approved memberships (name in bold, yellow square) to be able to play (gray name in red square means no approved membership).





 The team leader chooses the password that all the players will use for login at <u>Yes2Chess</u> by clicking the button with a key and "SÄTT LÖSENORD" (choose password). We recommend the same password for all players. Then click Spara (Save).





• If you need to set an individual password for a player, you can do that by clicking the "key" by the person's name. See below.

La Spelare			
688687 Led andersson		Q	<b>БЭ от</b> ×
688688 Rev Isor		0 ⁷¹	5 <b>0-7</b> ×
688689 Sverker Sverkersson		Q	5 <b>0 o</b> ×
688690 Nisse Nissesson		0 ⁷¹	5 <b>0 o</b> ×
688691 Börje Börjesson		0 ⁷¹	🛱 от 🗙
	Or SÄTT LÖSENORD	LÄGG	TILL SPELARE

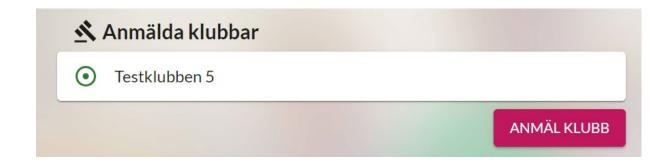
• At the tournament every player will log in with their 6-digit ID number (see above) and password.



• When you have added holiday weeks (lovveckor), team leader and added at least 5 players to the team, you can click Min Sida (my page) to verify that your registration is complete.



• Green circle = Congratulations, your registration is complete!



## Good luck with the tournament!



All documents are reviewed by the Swedish Chess Federation. Once the documents are approved, you will be able to order 10 chess games and pins on your club page!

For more information, see the instruction film (in Swedish).

Best, Member service at the Swedish Chess Federation <u>schackiskolan@schack.se</u> 018-36 46 00

Sveriges Schackförbund Kungsgatan 23 753 32 UPPSALA

